TRAVIS COUNTY ESD #3 BOARD MEETING

TABLE OF CONTENTS

January 22, 2024

1.	Agenda	page 1
2.	Minutes from December 18, 2023	pages 2 - 3
3.	Treasurer's Report	pages 4 - 14
4.	Investment Officer's Report	page 15
5.	Payments over \$2,000	page 16
6.	Sales Tax Statistics	pages 17
7.	Chief's Monthly Status Report	pages 18 - 19

NOTICE IS HEREBY GIVEN that the Board of Emergency Services Commissioners of Travis County Emergency Services District No. 3 (TCESD3) will hold a regular and publicized meeting at 7:00 p.m. on Monday, January 22, 2024 in the Community Room of TCESD3 Station 302 located at 4111 Barton Creek Blvd., Austin, Travis County, Texas. The subject of and matters to be considered at said meeting include, among other business, the following:

- 1. Call to order.
- 2. Proof of quorum.
- 3. General visitor communications: Receive comments from visitors.
- 4. Action on Statements of appointed Commissioners and administration of Oath of Office for Commissioners.
- 5. Reconfirm or Reappoint Commissioners Officers positions.
- 6. Review and approve the minutes of the December 18,2023 regular meeting of the District.
- 7. Review and approval of the Treasurers' monthly report for December 2023.
- 8. Approve payments over \$2,000 from December 15, 2023 to January 18, 2024.
- 9. Review and approve Investment Officers Report.
- 10. Review Sales Tax Statistics
- 11. Review of Chief's Monthly Status Reports
 - 1. Significant incident runs;
 - 2. Statistics:
 - 3. Special Project Updates
- 12. Other Business:
 - 1. Report on any ESDCC activities. Announcement of the next ESDCC meeting dates.
 - 2. Commissioner Announcements (no action will be taken on any such announcements).
- 13. Announcement of future meeting dates of the Board of ESD 03 Commissioners.
- 14. Adjourn.

19. 2024.

Ву:	Herb Holloway, Business Manager
during the course of this meeting to discuss any of the Section 551.071 (Consultation with Attorney), 551.072 Gifts and Donations), 551.074 (Personnel Matters), and law. Travis County Emergency Services District Number Act. Reasonable modification and equal access to come Administrative Office at 288-5534 for information. Hear telecommunication devices for the deaf may call the state Communications are regular agenda items at monthly a Travis County Emergency Services District Number 3. up before the meeting is called to order. Each person, a maximum of three (3) minutes to speak on items on the person at the posted location of the meeting, starting 3 provided. The speaker will give his/her name, address, intends to address. The Board welcomes citizen comm	ners reserves the right to adjourn into Closed Meeting at any time agenda items listed above as authorized by Texas Government Code (Deliberations about Real Property), 551.073 (Deliberations about d 551.076 (Deliberations about Security Devices) or other applicable er 3 is committed to compliance with the Americans with Disabilities imunications will be provided upon request. Please call the District ring impaired or speech disabled persons equipped with attewide Relay Program at 1-800-735-2988 or by dialing '711'. Visitor meetings of the Board of Emergency Services Commissioners of Visitors who wish to speak under Visitor's Communications must sign organization or group wishing to address the Board will be allowed a eagenda or other business of the District. Speakers may register in 0 minutes prior to the start of the meeting and using the form organizational affiliation, if any, and indicate the subject he/she lent on any issue, but the Open Meetings Act prohibits any board treserves the right to terminate any presentation by a speaker if it is iniciation of law.
	caused to be posted a true and correct copy of the foregoing notice at SD3 Administrative Office, 4111 Barton Creek Boulevard, Travis nergency Services District Number 3 at

_____ Herb Holloway, Business Manager

Minutes of Travis County Emergency Services District #3

December 18, 2023

Attached to and incorporated into these minutes is a copy of the official agenda for the December 18, 2023 meeting.

<u>Under Agenda Item 1 & 2</u>: Commissioner President Edd New called the Travis County Emergency Services District #3 (TCESD# 3, the District) Board of Commissioners' regular meeting to order at 7:00 p.m. A quorum was established with Commissioners Carroll Knight, David Detwiler, Matt Escobedo and John Villanacci in attendance. Fire department personnel present at the meeting included: Chief Wittig, Business Manager Holloway, Firefighters Hartigan, Lyngaas, and Lemke.

Under Agenda Item 3: There were no comments from visitors.

<u>Under Agenda Item 4</u>: The minutes of the November 27, 2023 Regular meeting were reviewed. Commissioner Villanacci moved to approve. Commissioner Escobedo seconded the motion, which was carried unanimously.

<u>Under Agenda Item 5</u>: The Treasurers Report ending November 2023 was reviewed. Commissioner Knight moved to approve the report. Commissioner Villanacci seconded the motion, which was carried unanimously.

<u>Under Agenda Item 6:</u> Checks over \$2,000 from November 22nd to December 14 ,2023 were reviewed. Commissioner Escobedo moved to approve. Commissioner Detwiler seconded the motion, which was carried unanimously.

<u>Under Agenda Item 7:</u> Sales Tax reports were presented by Chief Wittig.

Under Agenda Item 8: Chief Wittig presented the Monthly Status Report.

<u>Under Agenda Item 9:</u> There were no comments.

<u>Under Agenda Item 10</u>: It was announced that the next REGULAR Board meetings of TCESD#3 would be held on January 22, 2024, February 26, 2024, and March 25, 2024 at Station 302.

<u>Under Agenda Item 11</u>: Meeting was adjourned at 7:43 p.m.

В١	v:	Herb Holloway,	Business	Manager
_	, ·		D 40111000	manago

NOTICE IS HEREBY GIVEN that the Board of Emergency Services Commissioners of Travis County Emergency Services District No. 3 (TCESD3) will hold a regular and publicized meeting at 7:00 p.m. on Monday, December 18, 2023, in the Community Room of TCESD3 Station 302 located at 4111 Barton Creek Blvd., Austin, Travis County, Texas. The subject of and matters to be considered at said meeting include, among other business, the following:

- 1. Call to order.
- 2. Proof of quorum.
- 3. General visitor communications: Receive comments from visitors.
- 4. Review and approve the minutes of the November 27,2023 regular meeting of the District.
- 5. Review and approval of the Treasurers' monthly report for November 2023.
- 6. Approve payments over \$2,000 from November 21st to December 14, 2023.
- 7. Review Sales Tax Statistics
- 8. Review of Chief's Monthly Status Reports
 - 1. Significant incident runs;
 - 2. Statistics:
 - 3. Special Project Updates
- 9. Other Business:
 - 1. Report on any ESDCC activities. Announcement of the next ESDCC meeting dates.
 - 2. Commissioner Announcements (no action will be taken on any such announcements).
- 10. Announcement of future meeting dates of the Board of ESD 03 Commissioners.
- 11. Adjourn.

18, 2023.

Ву:	Herb Holloway, Business Manager
during the course of this meeting to discuss any of the Section 551.071 (Consultation with Attorney), 551.074 (Gifts and Donations), 551.074 (Personnel Matters), law. Travis County Emergency Services District Nur Act. Reasonable modification and equal access to a Administrative Office at 288-5534 for information. Helecommunication devices for the deaf may call the Communications are regular agenda items at month Travis County Emergency Services District Number up before the meeting is called to order. Each person maximum of three (3) minutes to speak on items on person at the posted location of the meeting, starting provided. The speaker will give his/her name, addresintends to address. The Board welcomes citizen contracts.	coners reserves the right to adjourn into Closed Meeting at any time the agenda items listed above as authorized by Texas Government Code (72 (Deliberations about Real Property), 551.073 (Deliberations with Disabilities or munications with Disabilities or property of the District Real Property Real Property Real Real Property Real Real Property Real Real Real Property Real Real Real Real Real Real Real Real
·	r caused to be posted a true and correct copy of the foregoing notice at ESD3 Administrative Office, 4111 Barton Creek Boulevard, Travis

County, Texas, a location within said Travis County Emergency Services District Number 3 at ______.M. on December

NOTES TO THE FINANCIAL STATEMENTS

- 1) Balance Sheet The net cash balances have decreased by \$384,677 since September 30, 2023 for a total of \$16,739,452 in cash and investments as of December 31, 2023. That drop in cash is marginal for that period. Sales tax collection and interest income were strong during that period.
- 2) There are two (2) Reserve CD's that mature on 1/18/24. They will be renewed at a rate + 5%.
- 3) Revenue & Expense December 2023 only. Interest Income up by \$22k, Property Tax up by \$10k and Sales Tax Collections up by \$26k. Net Revenue for December 2023 was \$747,930 which is comparable to last year.
- 4) Year to date compared to same time last year has a skewed total revenue due to the \$425k of TIFMAS funds collected last year. Expense year to date are up by \$468k compared to last year and discussed in the Oct. and Nov. meetings.
- 5) Year to date Budget vs. Actual is on track for the last three months, except for the strong collections in Interest, Property Tax and Sales Tax.
- 6) Checks over \$2,000 Lone Star Forestry \$4k was for Station 302 final finish of the acreage south of the building so that it could be mowed going forward. Coldwater Construction \$17k was for pouring concrete flooring over the existing metal flooring to avoid slipping during training. Delta Industrial \$52k, ballistic vest for each individual firefighter. Big Ass Fans \$7,395 is for repairing the large bay fan at Station 301 purchased in August of 2023 for \$18k. The other expenses are self-explanatory via the Memo.
- 7) The Quarterly Investment Report is required by statute. Mr. New and Knight need to sign off on the report after the Board approves it.

Travis County ESD#3 Balance Sheet Prev Year Comparison As of December 31, 2023

	Dec 31, 23	Dec 31, 22	\$ Change
ASSETS			
Current Assets			
Checking/Savings			
113 · Treasury Bills - RESERVE	2,988,453.00	0.00	2,988,453.00
110 · WF ADVISORS - Cash Sweep	233,546.07	592,142.55	-358,596.48
100 WF Money Market 8960	3,389,536.10	3,819,105.01	-429,568.91
102 WF Checking Plus 8760	161,444.04	138,555.20	22,888.84
103 WF RESERVE Savings 7928	804,398.10	796,615.15	7,782.95
104 WF General CDs	1,225,000.00	1,225,007.00	-7.00
105 WF RESERVE CDs	980,000.00	490,000.00	490,000.00
107 WF 2005 & 2013 Bond Debt	27,417.06	25,406.66	2,010.40
108 TexPool Investment 001	6,287,240.91	5,980,767.92	306,472.99
109 TexPool RESERVE 002	642,272.02	610,964.33	31,307.69
115 Petty Cash	145.00	145.00	0.00
Total Checking/Savings	16,739,452.30	13,678,708.82	3,060,743.48
Accounts Receivable	05 100 55	70.004.55	0.004.0=
125 Accounts Receivable	65,180.55	73,801.60	-8,621.05
Total Accounts Receivable	65,180.55	73,801.60	-8,621.05
Other Current Assets			
Due from Gen. Fund to Debt Serv	9,592.00	9,592.00	0.00
123 · Sales Tax Receivable	1,030,234.28	1,030,234.28	0.00
1021 Texas Compt. Reserve Acct	10,776.39	10,261.92	514.47
120 A/R Property Taxes 1yr +	60,609.70	60,609.70	0.00
121 Allowance for Doubtful A/Cs	-10,051.00	-10,051.00	0.00
131 · Prepaid Expenses	287,950.50	287,950.50	0.00
Total Other Current Assets	1,389,111.87	1,388,597.40	514.47
Total Current Assets	18,193,744.72	15,141,107.82	3,052,636.90
Fixed Assets			
Land and Land Improvements	1,350,661.00	1,350,661.00	0.00
Fire Trucks and Vehicles	3,537,736.70	3,537,736.70	0.00
Office and Other Equipment	566,471.42	566,471.42	0.00
Buildings	7,063,270.73	7,063,270.73	0.00
Accumulated Depreciation	-4,768,211.15	-4,768,211.15	0.00
Total Fixed Assets	7,749,928.70	7,749,928.70	0.00
TOTAL ASSETS	25,943,673.42	22,891,036.52	3,052,636.90

Travis County ESD#3 Balance Sheet Prev Year Comparison As of December 31, 2023

	Dec 31, 23	Dec 31, 22	\$ Change
LIABILITIES & EQUITY			
Liabilities			
Current Liabilities			
Other Current Liabilities			
Accounts Payable - Audit	21,196.81	21,196.81	0.00
Due to Debt Serv. from Gen. Fun	9,592.00	9,592.00	0.00
200 Deferred Revenue - Prop Tax	62,814.03	62,814.03	0.00
260 Accrued salaries payable	185,526.60	185,526.60	0.00
Total Other Current Liabilities	279,129.44	279,129.44	0.00
Total Other Garrent Elabilities	270,120.11	270,120.11	0.00
Total Current Liabilities	279,129.44	279,129.44	0.00
Long Term Liabilities			
Accrued Vacation Payable	367,924.00	367,924.00	0.00
2013 Limited Bonds	165,000.00	500,000.00	-335,000.00
Total Long Term Liabilities	532,924.00	867,924.00	-335,000.00
Total Liabilities	812,053.44	1,147,053.44	-335,000.00
Equity			
Investment in Fixed Assets	7,979,316.61	7,644,316.61	335,000.00
Fund Balance - Unassigned	10,102,871.48	10,102,871.48	0.00
Fund Balance - Assigned	6,661,344.10	2,940,378.40	3,720,965.70
Net Revenue	388,087.79	1,056,416.59	-668,328.80
Total Equity	25,131,619.98	21,743,983.08	3,387,636.90
TOTAL LIABILITIES & EQUITY	25,943,673.42	22,891,036.52	3,052,636.90

TCESD # 3 Certificate of Deposit Details

	RESER	RESERVE SAVINGS CD's	des cd's				GENER	AL SAVIN	GENERAL SAVINGS CD's		
#			Bought		Mature	#			Bought		Mature
MAE8	\$245,000.00	5.35%	9/8/23	1 yr	9/8/24	ETR4	\$245,000.00	5.10%	5/11/23	1 yr	5/16/24
VZ41	\$245,000.00	5.25%	8/9/23	1 yr	8/8/24	RLR7	\$245,000.00	4.75%	2/27/23	1 yr	2/27/24
KPZ1	\$245,000.00	4.60%	1/18/23	1 yr	1/18/24	KBR8	\$245,000.00	5.10%	5/11/23	1 yr	5/16/24
UAJ7	\$245,000.00	4.65%	1/18/23 1 yr	1 yr	1/18/24	1NU7	\$245,000.00	5.15%	5/11/23	1yr	5/21/24
						KRY5	\$245,000.00	5.25%	8/16/23	1yr	8/15/24

ETR4 Morgan Stanley
RLR7 Parkway Bank
KBR8 US Bank 1NU7 Green Bay Bank KRY5 Barclays Bank Yearly Return \$48,632 UAJ7 Charles Schwab Bank MAE8 Everbank
VZ41 Bank of America
KPZ1 Citizens Bank Yearly Return

\$61,928

\$1,225,000.00

\$980,000.00

	Total D	Total Debt Repayment Schedule	aymen	t Schec	lule												
		Firetr	Firetrucks and Tower	wer	-11	Series 2003			Series 2005			Series 2013			TOTAL		YEARLY
	Date	Principal	Interest	Total	Principal	Interest	Total	Principal	Interest	Total	Principal	Interest	Total	Principal	Interest	Total	
	3/1/2013				- \$	\$ 3,011	\$ 3,011	- \$	\$ 4,100	\$ 4,100	- \$	096′6 \$	096′6 \$	- \$	\$ 17,072	\$ 17,072	
Firetrucks	3/2/2013	75,858	15,124	90,983										75,858	15,124	90,983	
Fire Tower	7/17/2013	24,672	15,244	39,917										24,672	15,244	39,917	
	9/1/2013				165,000	3,011	168,011	65,000	4,100	69,100	50,000	38,975	88,975	280,000	46,086	326,086	\$ 474,058
	3/1/2014							-	2,800	2,800	-	38,475	38,475	-	41,275	41,275	
Fire Tower	7/17/2014	25,477	14,440	39,917										25,477	14,440	39,917	
Firetrucks	3/2/2014	79,385	11,597	686'06										79,385	11,597	686'06	
	9/1/2014							70,000	2,800	72,800	195,000	38,475	233,475	265,000	41,275	306,275	478,450
	3/1/2015							-	1,400	1,400	-	36,525	36,525	-	37,925	37,925	
Firetrucks	3/2/2015	83,077	7,905	686'06										83,077	206'2	686'06	
Fire Tower	7/17/2015	26,307	13,610	39,917										26,307	13,610	39,917	
	9/1/2015							70,000	1,400	71,400	200,000	36,525	236,525	270,000	37,925	307,925	476,750
	3/1/2016										-	34,525	34,525	-	34,525	34,525	
Firetrucks	3/2/2016	86,940	4,042	90,983										86,940	4,042	90,983	
Fire Tower	6/1/2016	391,799	11,353	403,152										391,799	11,353	403,152	
	9/1/2016										280,000	34,525	314,525	280,000	34,525	314,525	843,185
	3/1/2017										-	31,725	31,725	-	31,725	31,725	
	9/1/2017										280,000	31,725	311,725	280,000	31,725	311,725	343,450
	3/1/2018										-	28,925	28,925	-	28,925	28,925	
	9/1/2018										290,000	28,925	318,925	290,000	28,925	318,925	347,850
	3/1/2019											26,025	26,025	-	26,025	26,025	
	9/1/2019										300,000	26,025	326,025	300,000	26,025	326,025	352,050
	3/1/2020										-	21,525	21,525	-	21,525	21,525	
	9/1/2020										305,000	21,525	326,525	305,000	21,525	326,525	348,050
	3/1/2021										-	16,950	16,950	-	16,950	16,950	
	9/1/2021										310,000	16,950	326,950	310,000	16,950	326,950	343,900
	3/1/2022										-	12,300	12,300	1	12,300	12,300	
	9/1/2022										320,000	12,300	332,300	320,000	12,300	332,300	344,600
	3/1/2023										-	7,500	7,500		7,500	7,500	
	9/1/2023										335,000	7,500	342,500	335,000	7,500	342,500	350,000
	3/1/2024										-	2,475	2,475	-	2,475	2,475	
	9/1/2024										85,000	2,475	87,475	85,000	2,475	87,475	89,950
	3/1/2025										-	1,200	1,200	1	1,200	1,200	
	9/1/2025										80,000		81,200	-		_	82,400
	TOTAL	793,515	93,315	886,835	\$ 165,000	\$ 6,023	\$ 6,023 \$ 171,023	\$ 205,000 \$ 16,600	\$ 16,600	\$ 221,600	\$ 3,030,000	\$ 565,235	\$ 3,595,235	\$ 4,193,515	\$ 681,173	\$ 4,874,693	\$ 4,874,693

Travis County ESD#3 Revenue & Expense Prev Year Comparison December 2023

	Dec 23	Dec 22	\$ Change
Revenue and Expense			
Revenue			
407 INTEREST	49,020.69	26,953.39	22,067.30
410 PROPERTY TAX	683,665.48	673,350.79	10,314.69
415 SALES TAX ALLOCATION	549,815.76	523,567.35	26,248.41
435 FACILITY RENTAL	350.00	100.00	250.00
470 FIRE ACADEMY FEES	8,600.00	21,250.00	-12,650.00
471 EMT SCHOOL FEES	0.00	-775.75	775.75
480 DONATIONS	0.00	3,000.00	-3,000.00
485 MISCELLANEOUS	79.90	0.00	79.90
490 WORKERS' COMP RECEIPTS	9,392.00	0.00	9,392.00
493 REIMBURSEMENTS	1,868.90	0.00	1,868.90
Total Revenue	1,302,792.73	1,247,445.78	55,346.95
Expense			
500 COST OF REVENUE ACQUISITION	27,497.16	13,848.19	13,648.97
600 EMERGENCY RESPONSE	70,881.19	57,628.75	13,252.44
630 CONTINUED EDUCATION	5,829.04	2,549.76	3,279.28
640 HUMAN RESOURCES	406,503.97	382,379.26	24,124.71
650 ADMINISTRATION	27,557.44	47,088.78	-19,531.34
685 MACKEY FIELD	16,593.44	0.00	16,593.44
Total Expense	554,862.24	503,494.74	51,367.50
t Revenue	747,930.49	743,951.04	3,979.45

Travis County ESD#3 Revenue & Expense Prev Year Comparison October through December 2023

	Oct - Dec 23	Oct - Dec 22	\$ Change
Revenue and Expense			
Revenue			
407 INTEREST	146,538.28	63,812.56	82,725.72
410 PROPERTY TAX	713,389.38	680,051.23	33,338.15
415 SALES TAX ALLOCATION	1,594,906.58	1,553,801.63	41,104.95
435 FACILITY RENTAL	2,990.00	500.00	2,490.00
470 FIRE ACADEMY FEES	16,950.95	25,500.00	-8,549.05
471 EMT SCHOOL FEES	11,091.20	799.25	10,291.95
480 DONATIONS	0.00	3,000.00	-3,000.00
485 MISCELLANEOUS	79.90	0.00	79.90
490 WORKERS' COMP RECEIPTS	9,392.00	0.00	9,392.00
493 REIMBURSEMENTS	56,997.26	424,858.08	-367,860.82
Total Revenue	2,552,335.55	2,752,322.75	-199,987.20
Expense			
500 COST OF REVENUE ACQUISITION	50,398.98	36,452.88	13,946.10
600 EMERGENCY RESPONSE	334,561.32	132,869.15	201,692.17
630 CONTINUED EDUCATION	23,826.80	18,591.50	5,235.30
640 HUMAN RESOURCES	1,564,909.65	1,371,192.49	193,717.16
650 ADMINISTRATION	174,092.57	71,973.27	102,119.30
670 PREVENTION/PUBLIC EDUCATION	-135.00	6,407.12	-6,542.12
685 MACKEY FIELD	16,593.44	58,419.75	-41,826.31
Total Expense	2,164,247.76	1,695,906.16	468,341.60
et Revenue	388,087.79	1,056,416.59	-668,328.80

Travis County ESD#3

Rev-Exp Budget for the YEAR vs. Actual October through December 2023

	Oct - Dec 23	Budget	\$ Over Budget
Revenue and Expense			
Revenue			
407 INTEREST	146,538	75,000	71,538
410 PROPERTY TAX	713,389	678,948	34,441
415 SALES TAX ALLOCATION	1,594,907	1,254,939	339,968
435 FACILITY RENTAL	2,990	500	2,490
460 TRAINING FEES	0	0	0
470 FIRE ACADEMY FEES	16,951	25,500	-8,549
471 EMT SCHOOL FEES	11,091	0	11,091
480 DONATIONS	0	3,000	-3,000
485 MISCELLANEOUS	80	0	80
490 WORKERS' COMP RECEIPTS	9,392	0	9,392
493 REIMBURSEMENTS	56,997	0	56,997
Total Revenue	2,552,335	2,037,887	514,448
Expense			
500 COST OF REVENUE ACQUISITION	50,399	33,750	16,649
600 EMERGENCY RESPONSE	334,561	236,293	98,268
630 CONTINUED EDUCATION	23,827	83,985	-60,158
640 HUMAN RESOURCES	1,564,910	1,451,928	112,982
650 ADMINISTRATION	174,093	161,582	12,511
670 PREVENTION/PUBLIC EDUCATION	-135	0	-135
685 MACKEY FIELD	16,593	0	16,593
Total Expense	2,164,248	1,967,538	196,710
Revenue	388,087	70,349	317,738

Travis County ESD#3 Profit & Loss

October through December 2023

	Oct - Dec 23
Revenue and Expense	
Revenue	
407 INTEREST	146,538.28
410 PROPERTY TAX	
4101 Prop Tax Current	710,019.90
4102 Prop Tax Prior	3,369.48
Total 410 PROPERTY TAX	713,389.38
415 SALES TAX ALLOCATION	1,594,906.58
435 FACILITY RENTAL	
4351 BC Room Rental	900.00
4352 Mackey Field rental	2,090.00
Total 435 FACILITY RENTAL	2,990.00
470 FIRE ACADEMY FEES	16,950.95
471 EMT SCHOOL FEES	
4738 · EMT Academy 27	11,091.20
Total 471 EMT SCHOOL FEES	11,091.20
485 MISCELLANEOUS	79.90
490 WORKERS' COMP RECEIPTS	
4902 Workers' Comp.	9,392.00
Total 490 WORKERS' COMP RECEIPTS	9,392.00
493 REIMBURSEMENTS	56,997.26
Total Revenue	2,552,335.55
Expense	
500 COST OF REVENUE ACQUISITION	
501 Prop Tax Coll & Val fees	15,500.84
502 Sales Tax Collection Costs	34,898.14
Total 500 COST OF REVENUE ACQUISITION	50,398.98
600 EMERGENCY RESPONSE	
601 Apparatus	45,634.62
602 Pagers	48.00
603 Dispatch & Communications	86,873.24
604 Fuel	6,449.51
605 SCBA Maintenance	568.00
606 Vehicle Maint & Repairs	108,086.41
608 Vehicle Supplies	10,175.37
609 Uniforms & Protective Gear	55,367.71
611 Supplies - EMS	6,604.46
613 Auto Insurance	14,754.00
Total 600 EMERGENCY RESPONSE	334,561.32

Travis County ESD#3 Profit & Loss

October through December 2023

	Oct - Dec 23
630 CONTINUED EDUCATION	
632 Training - Fire & Rescue	6,084.25
633 Seminars & Conferences	12,184.32
634 Fire Academy	341.97
635 EMT Certification School	
635 / 11 EMT-B Cert	2,165.17
635 EMT Certification School - Other	3,051.09
Total 635 EMT Certification School	5,216.26
Total 630 CONTINUED EDUCATION	23,826.80
640 HUMAN RESOURCES	
641 Benefits & Payroll Tax	427,058.71
642 Payroll	1,135,358.84
644 Certifications	2,492.10
Total 640 HUMAN RESOURCES	1,564,909.65
650 ADMINISTRATION	
668 · Building Expansion-Improvement	83,397.54
651 Building Maint.	21,500.19
652 Office Supplies	1,643.91
653 Station Supplies	8,119.48
655 Dues & Subscriptions	1,832.10
656 Information Technology	5,337.93
657 Postage & Handling	2,399.54
658 Property & Liability Insura	22,002.00
659 Professional Services	5,678.12
660 Public Notices/Articles	528.00
661 Telephone	164.25
662 Utilities	17,998.37
666 Contract Services	3,491.14
Total 650 ADMINISTRATION	174,092.57
670 PREVENTION/PUBLIC EDUCATION	
672 Public Education	-135.00
Total 670 PREVENTION/PUBLIC EDUCATION	-135.00
685 MACKEY FIELD	
6851 Mackey Facility Building	16,593.44
Total 685 MACKEY FIELD	16,593.44
Total Expense	2,164,247.76
Net Revenue	388,087.79

TRAVIS COUNTY ESD #3 PROPERTY TAX REVENUE COLLECTION COMPARISON

	FISCAL YEAR ENDING					
	202	23	202	24	Compared to prior year	
	For all prior to 2021 taxes	For Prior 2022	For all prior to 2022 taxes	For Current 2023- 2024	Month \$	
OCT	\$4,249	\$0	\$3,814	\$0	\$0	#DIV/0!
NOV	\$758	\$36,967	\$2,210	\$37,513	\$546	1%
DEC	\$493	\$783,307	\$1,274	\$775,902	-\$7,405	-1%
JAN	\$3,216	\$916,427			-\$916,427	-100%
FEB	\$15	\$375,603			-\$375,603	-100%
MAR	\$174	\$22,246			-\$22,246	-100%
APR	\$1,239	\$8,017			-\$8,017	-100%
MAY	\$172	\$8,402			-\$8,402	-100%
JUN	-\$1,514	\$2,048			-\$2,048	-100%
JUL	\$583	\$8,872			-\$8,872	-100%
AUG	\$147	\$3,428			-\$3,428	-100%
SEPT	\$968	\$1,444			-\$1,444	-100%
YEAR	\$10,500	\$2,166,761	\$7,298	\$813,415	-\$1,353,346	
	\$	2,177,261	_	\$820,713		

2023-24 Tax Levy

NET CERTIFIED TAXABLE PROPERTY VALUE UPDATES FROM TCAD

\$2,222,030

		FISCAL YEA	RENDING		Inc/(Dec) fro	om
	20	22	20	23	Prior Year \$	Prior Year %
Rec'd	<u>2021</u>	<u>2022</u>	<u>2022</u>	<u>2023</u>		
OCT	\$4,021,203,201	\$4,949,880,774	\$4,904,448,404	\$5,555,074,925	\$650,626,521	16%
NOV	\$4,019,412,721	\$4,939,469,343	\$4,904,448,404	\$5,555,074,925	\$650,626,521	16%
DEC	\$4,019,412,721	\$4,939,469,343	\$4,904,448,404	\$5,555,074,925	\$650,626,521	16%
JAN	\$4,019,412,721	\$4,939,469,343			\$0	0%
FEB	\$4,016,568,527	\$4,928,211,764			\$0	0%
MAR	\$4,016,568,527	\$4,928,211,764			\$0	0%
APR	\$4,924,900,120	\$5,429,806,320			\$0	0%
MAY	\$4,924,900,120	\$5,429,806,320			\$0	0%
JUN	\$4,015,709,788	\$4,907,280,589			\$0	0%
JUL	\$4,906,006,624	\$5,410,454,171			\$0	0%
AUG	\$4,905,339,474	\$5,570,655,673			\$0	0%
SEPT	\$4,905,339,474	\$5,570,655,673			\$0	0%

2018-2019 Tax Levy on 6,028 Parcels is \$3,281,236,467 at a tax rate of .0975

2019-2020 Tax Levy on 6,025 Parcels is \$3,504,957,784 at a tax rate of .0800

2020-2021 Tax Levy on 6,069 Parcels is \$3,677,674,279 at a tax rate of .0790

2021-2022 Tax Levy on 6,056 Parcels is \$4,022,828,637 at a tax rate of .0650 \$2.614.838

2022-2023 Tax Levy on 6,056 Parcels on \$4,974,785,781 would compute to a NO NEW tax rate of .0538 ADOPTED RATE FOR 2022-2023 is .0450 or \$2,227,447 in taxes

2023-2024 NO NEW tax rate is .0411

2023-2024 Tax Levy on 5,583 parcels \$5,555,074,925 at .0400 would levy \$2,222,030 in taxes

Schedule of Temporary Investments Period of October 1 to December 31, 2023

				At Maturity				
	Interest	Trade	Maturity	Interest	Beginning	Unrealized	Accrued	Current Market
General Funds	Rate	Date	Date	10/1 to 12/31	Cost Value	Gain/Loss	Interest	Value
Wells Fargo Advisors - Cash Sweep**	5.30%			\$56,217.11	\$177,328.96			\$233,546.07
Wells Fargo - Money Market	1.10%			\$8,040.89	\$3,219,332.17			\$3,389,536.10
US Bank CD	5.10%	5/10/2023	5/16/2024	\$12,495.00	\$245,000.00	-\$191.10	\$7,839.33	\$244,808.90
Parkway Bank CD	4.75%	2/13/2023	2/27/2024	\$11,637.50	\$245,000.00	-\$247.45	\$9,820.13	\$244,752.55
Green Bank CD	5.15%		5/21/2024	\$12,617.50	\$245,000.00	-\$137.20	\$7,743.34	\$244,862.80
Barclays Bank CD	5.25%	8/4/2023	8/15/2024	\$12,862.50	\$245,000.00	\$463.05	\$4,863.08	\$245,463.05
Morgan Stanley CD	5.10%	5/10/2023	5/16/2024	\$12,495.00	\$245,000.00	-\$191.10	\$7,839.33	\$244,808.90
Tex Pool Investment Account	5.40%			\$84,288.62	\$6,202,952.29			\$6,287,240.91
Reserve Funds								
SPDR Bloomberg Treasury Bills	5.48%	7/17/2023 1-3 months	1-3 months		\$2,996,697.12	-\$8,244.12		\$2,988,453.00
Wells Fargo - Reserve Bond Debt	1.10%			\$74.53	\$27,342.53			\$27,417.06
Wells Fargo - Reserve Savings	1.10%			\$2,186.71	\$802,211.39			\$804,398.10
Bank of America CD	5.25%	8/4/2023	8/8/2024	\$12,862.50	\$245,000.00	\$102.90	\$5,109.76	\$245,102.90
Everbank CD	5.35%	9/6/2023	9/6/2024	\$13,107.50	\$245,000.00	\$289.10	\$4,129.76	\$245,289.10
Citizens Bank Reserve CD	4.60%	1/10/2023	1/18/2024	\$11,270.00	\$245,000.00	-\$98.00	\$10,745.10	\$244,902.00
Charles Swabb Reserve CD	4.65%		1/18/2024	\$11,392.50	\$245,000.00	-\$90.65	\$10,830.68	\$244,909.35
Tex Pool Reserve Savings	5.40%			\$8,610.47	\$633,661.55			\$642,272.02
TOTALS					\$16,264,526.01			\$16,577,762.81

Cash Sweep** - Interest includes amounts from CD's and T. Bills

This quarterly report is in full compliance with the investment strategy as established for the Public Funds Investments Act and the Districts Investment Policy as set forth by TCESD#3

Edd New - President

Carroll Knight - Treasurer and Investment Officer

Checks over \$2,000 for the period of December 15, 2023 through January 18, 2024

<u>Date</u>	<u>Num</u>	<u>Name</u>	<u>Memo</u>	<u>Amount</u>
12/15/2023	18485	Lone Star Forestry Mulcing	Hydro Mulch and Land Clearing	\$3,600.00
12/18/2023	18488	Coldwater Construction	Concrete Flooring	\$16,593.44
12/18/2023	18489	Delta Industrial Services	37 Ballistic Vests	\$52,183.40
12/18/2023	Draft	Wells Fargo Visa Card	Multiple Charges	\$3,086.00
12/27/2023	Draft	Paychex	Employee 457 & Roth Contribution	\$15,970.61
12/27/2023	Draft	Paychex	Employer 401 Matching	\$20,935.99
12/27/2023	Draft	Paychex	Net Payroll	\$103,191.99
12/27/2023	Draft	Paychex	Employment Taxes	\$38,217.82
12/27/2023	Draft	COSTCO - VISA Credit Card	Numerous	\$6,793.95
1/9/2024	Draft	Paychex	Employee 457 & Roth Contribution	\$17,397.64
1/9/2024	Draft	Paychex	Employer 401 Matching	\$21,580.71
1/9/2024	Draft	Paychex	Net Payroll	\$104,146.12
1/9/2024	Draft	Paychex	Employment Taxes	\$41,051.79
1/16/2024	Draft	Wells Fargo Visa Card	Multiple Charges	\$2,622.97
1/18/2024	18497	Big Ass Fans	Replacement Damaged Motor (2nd review)	\$5,495.00
1/18/2024	18503	Delta Industrial Services	Fire Shelter and Face Shields	\$4,384.00
1/18/2024	18512	M-Tech Incorporated	EMS Rescue Platform for Gator	\$4,520.00
1/18/2024	18513	Masimo	3 Year Protection Plan RAD 57 Scanners	\$2,788.00
1/18/2024	18515	Michael Rainey & Associates	Long Term Planning Study for Fire Stations	\$63,469.00
1/18/2024	18516	Municipal Emergency Services	SCBA Repairs	\$3,460.05
1/18/2024	18521	Target Solutions Learning	1 Year Subscription Fire Training	\$3,344.23
1/18/2024	18526	TAC	Health Insurance	\$47,881.36
1/18/2024	18527	The Hartford	Accident Insurance	\$4,860.58
1/18/2024	18528	Big Ass Fans	Fan Blades and Lift (1st review)	\$1,900.00

Oak Hill Fire Department Travis County Emergency Services District #3

Station 301 Circle Drive 9211 Circle Drive Austin, Texas 78736 512-288-5576 Fax 512-288-5903



Station 302
Barton Creek
4111 Barton Creek
Austin, Texas 78735
Admin 512-288-5534
Fax 512-288-5844

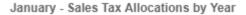
January 2024 Sales Tax Summary

The January allocation reflects sales made during the month of November.

Our January 2024 sales tax allocation was \$495,288, which is a slight reduction from January 2023.

Detailed monthly reporting was not available in time for inclusion in the Board package. We hope to have this information in time for distribution at the meeting or we will distribute it electronically once it becomes available.

.



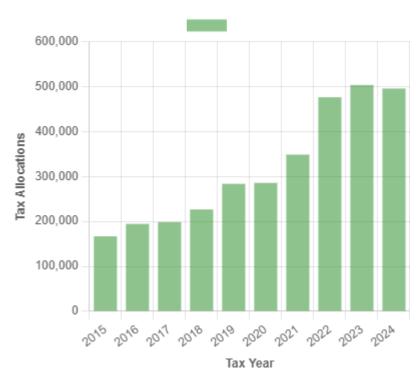


Chart Source: Municipal Advisory Council of Texas (mactexas.com)

Oak Hill Fire Department Travis County Emergency Services District #3

Station 301 Circle Drive 9211 Circle Drive Austin, Texas 78736 512-288-5576 Fax 512-288-5903



Station 302
Barton Creek
4111 Barton Creek
Austin, Texas 78735
Admin 512-288-5534
Fax 512-288-5844

January 2024 Operations Benert

January 2024 Operations Report

Significant Events

<u>December 24 (A) – Elevator Rescue – AutoAid Given (CE-Bar ESD10) – 9300 FM 2244</u> [Truck 302] TK302 arrived with SQ903 on scene prior to our arrival. SQ903 needed help finding where the car was in the shaft and they had also confirmed that they had a stalled car with occupants inside. Elevator controls could not be reset due to the entire complex having lost power. E1001 arrived and provided assistance. TK302 assisted with opening doors and found the car in between floors. It was determined that we would need to use rail blocks to secure the elevator before removing occupants. E1001 took over the incident due to it being in their District and called for the blocks from Q603. E1001 cleared TK302 and would wait on scene for Q603. TK302 cleared and returned into service.

Aid Responses

Austin
Travis County ESD #1
Pflugerville – TCESD #2
Manchaca – TCESD #5
Lake Travis FR – TCESD #6
Pedernales – TCESD #8
Westlake – TCESD #9
CE-Bar – TCESD #10
Manor – TCESD #12
Hays County
Total

December			
Received	Given To		
18	10		
0	0		
0	0		
0	0		
2	1		
0	1		
9	0		
0	1		
0	0		
0	0		
29	13		

2023			
Received	Given To		
308	186		
0	0		
0	0		
2	0		
13	17		
0	6		
75	21		
3	10		
0	5		
2	1		
403	246		

Operations

Unscheduled OT Hours
Sick and Vacation Hours Taken
Injuries
Injuries Lost Time Hours
Volunteer Hours Contributed

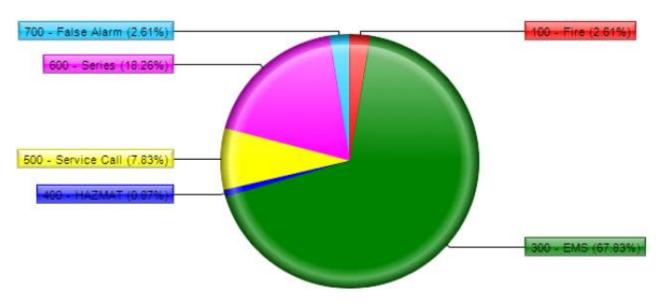
December	2023
260	4,648
473	11,134
1	6
878	2,847
7	194

Special Projects Status

We encountered an electrical system failure at Station 301 on Christmas Day. The
transfer switch that directs power either from our utility provider or our emergency
generator failed, shutting off power to our most critical equipment for several hours
that day. An electrician was called out and we met with them on site to troubleshoot
and eventually get our systems back online until more permanent repairs could be
made. We've located a new transfer switch and the work is scheduled for January 22.

• We encountered a large mulch pile fire in the Holden Hills area (Tecoma Drive) during the second week in January. We believe this fire resulted from self-combustion, very similar to how a round bale of hay might ignite. We responded to the location on multiple days and had assistance from the land developer with heavy equipment to try to spread the mulch out. They began hauling the mulch offsite during the third week of January.

Our 90th percentile response travel time this month was 7:55 for all incidents. Our 50th percentile (median) response travel time this month was 4:50 for all incidents. Our average response travel time this month was 5:20 for all incidents.



Below is the incident type summary for all of 2023.

